# **CSD/DSD** Split-Drive Anchors



The Split-Drive anchor is a one-piece expansion anchor that can be installed in concrete, grout-filled block and stone. As the anchor is driven in, the split-type expansion mechanism on the working end compresses and exerts force against the walls of the hole.

#### **Features**

- Available in countersunk (CSD) and duplex-head (DSD) styles
- DSD anchor can be removed with a claw hammer for temporary applications

Material: Carbon steel

Coating: Zinc plated; mechanically galvanized

#### Installation



Warning (CSD only): Industry studies show that hardened fasteners can experience performance problems in wet or corrosive environments. Accordingly, use these products in dry, interior and non-corrosive environments only.



Caution: Oversized holes in the base material will greatly reduce the anchor's load capacity. For CSD, embedment depths greater than 11/2" may cause bending during



- 1. Drill a hole in base material using a 1/4"-diameter carbide-tipped drill. Drill hole to specified embedment depth and blow clean using compressed air. (Overhead installation need not be blown clean.) Alternatively, drill hole deep enough to accommodate embedment depth and dust from drilling. Position fixture and insert split-drive anchor through fixture hole.
- 2. For CSD, %" diameter fixture hole is recommended for hard fixtures such as steel. For DSD, 5/16"-diameter fixture hole is recommended.
- 3. Drive anchor until head is flush against fixture.



(Duplex)

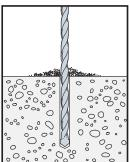
(Countersunk)

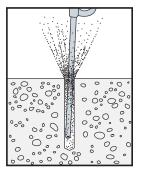
#### CSD/DSD Product Data

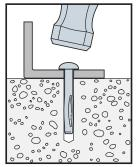
Size (in.)	Model No.	Head Style/Finish	Drill Bit	Quantity	
3126 (111.)	INIOUGI INO.	ricau Style/Fillisii	Dia. (in.)	Box	Carton
1/4 x 1 1/2	CSD25112		1/4	100	500
1/4 x 2	CSD25200			100	500
1/4 x 21/2	CSD25212	Countersunk Head – Zinc Plated		100	500
1/4 x 3	CSD25300	Countersunk nead – Zinc Flated		100	400
1/4 x 3 1/2	CSD25312			100	400
1/4 x 4	CSD25400			100	400
1/4 x 3	CSD25300MG	Countersunk Head - Mechanically	1/4	100	400
1/4 x 4	CSD25400MG	Galvanized1		100	400
1/4 x 3	DSD25300	Duplex Head – Zinc Plated	1/4	100	400

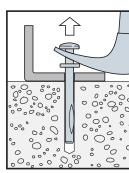
1. Mechanical galvanizing meets ASTM B695, Class 55, Type 1. Intended for some preservative-treated wood sill plate applications. Not for use in other corrosive or outdoor environments. See page 316 for details.

## Installation Sequence









DSD anchor may be removed with a claw hammer

### CSD Allowable Tension and Shear Loads in Normal-Weight Concrete

Size (in.)	Drill Bit Dia. (in.)	Embed. Depth (in.)	B.C.	Min.	Tension Load (lb.)		Shear Load (lb.)	
			Min. Spacing (in.)	Edge Dist. (in.)	f' <sub>c</sub> ≥ 2,000 psi		f' <sub>c</sub> ≥ 2,000 psi	
					Ultimate Load	Allowable Load	Ultimate Load	Allowable Load
1/4	1/4	1 1/4	21/2	3	655	165	970	240

### DSD Allowable Tension and Shear Loads in Normal-Weight Concrete

Size (in.)	Drill Bit Dia. (in.)	Embed. Depth (in.)	Min. Spacing (in.)	Min. Edge Dist. (in.)	Concrete Compressive		Load (lb.)	Shear L	oad (lb.)
					Strength (psi)		Allowable Load	Ultimate Load	Allowable Load
1/4	1/4	11/4	21/2	3	2,500	800	200	2,480	620
1/4	1/4	11/4	21/2	3	4,000	1,060	265	2,740	685

<sup>\*</sup> See page 12 for an explanation of the load table icons.